University of Würzburg Institute of Computer Science Research Report Series

Delay Analysis of a Chord-based Peer-to-Peer File-Sharing System

Andreas Binzenhöfer and Phuoc Tran-Gia

Report No. 332

May 2004

Department of Distributed Systems,
Institute of Computer Science,
University of Würzburg, Germany
[binzenhoefer, trangia]@informatik.uni-wuerzburg.de
phone: +49 931 888-6652

fax: +49 931 888-6632

Delay Analysis of a Chord-based Peer-to-Peer File-Sharing System

Andreas Binzenhöfer and Phuoc Tran-Gia

Department of Distributed Systems,
Institute of Computer Science,
University of Würzburg, Germany
[binzenhoefer, trangia]@informatik.uni-wuerzburg.de
phone: +49 931 888-6652

fax: +49 931 888-6632

Keywords: P2P, Scalability, Chord, DHT, Performance, Delay Analysis

Abstract

In recent years emerging file sharing systems like Gnutella, eDonkey, Overnet, and Kazaa strongly influenced the behaviour of Internet traffic. These platforms employ different peer-to-peer mechanisms, where the application areas are just beginning to shift from undemanding content sharing towards new business case services. Those new requirements brought out new Peer-to-Peer overlay architectures like Chord and Kademlia based on Distributed Hash Tables. The new algorithms satisfy the needs of distributed applications like, e.g. telephone directories supporting "anywhere" VoIP. In this paper we investigate the delay of the search process in such a peer-to-peer directory service, where the Chord algorithm is used and the peers are connected through the internet with varying end-to-end transport delay. To guaranty real-time services, quantiles of the search delay are analytically computed. The study also contains the analysis of the scalability of the system, where the impact of the peer population on the search delay characteristic is investigated.

1. Introduction

In the last decade most Internet applications relied on the client-server architecture. However, a centralized single point of failure did not prove robust and resilient enough to cope with the growing demands of Internet users. As a consequence thereof, distributed systems, that do not rely on a central control entity came into existence. In a distributed Peer-to-Peer (P2P) network each peer is considered equal. That is, each peer runs the same piece of software and performs exactly the same tasks as any other peer in the network. In order to build large networks like national or global telephone directories, the underlying mechanisms have to be scalable. Therefore, scalability of P2P applications became an

independent field of research. The first P2P networks either relied on a central server, did not scale to a large number of nodes [12] or had the population of peers divided into different groups of unequal responsibilities like, e.g., the so called superpeers in Kazaa [7]. Recently, however, the most promising approaches started using distributed hash tables (DHTs) to organize their P2P overlay networks.

Independent of the type of application, one of the main tasks of a stand-alone P2P network is the retrieval of data location. So far, the time needed to complete a search in regular file-sharing systems was not really critical to the end-user since file download time exceeded the preceding lookup time of the files location by magnitudes. Real-time applications with certain quality of service demands, like VoIP telephony, chatting, or instant messaging on the other hand are dependent on the time needed to find their communication partner. The arising problem in terms of scalability is that in a large population of peers, not every peer is able to know about the location of every other peer. Moreover, virtual neighbourhood relationship in the overlay network usually does not correspond to physical proximity as well.

DHT based P2P algorithms like Chord [1] only need to store the location of O(log n) other peers where n is the number of peers in the overlay network. They are furthermore able to retrieve information stored in the distributed network by using $O(\log n)$ messages to other peers. This statement, however, is very vague, since it only tells us the order of magnitude of the search delay and does not provide us with sufficient details on search duration statistics. As a matter of fact the physical link delay strongly influences the performance of searches in a P2P overlay network. The physical network behaviour, however, is highly probabilistic. In this paper the impact of network delay variation on search times in DHT based P2P systems is evaluated in more detail. The main goal is to prove scalability in very large Chord rings, to be able to guaranty certain quality of service demands in large peer populations. The enormous complexity of such systems makes an evaluation by simulation on packet level rather intractable. We therefore deduce an analytical performance model for real-time applications based on the Chord algorithm. While the calculation of the mean of the search duration is quite straightforward, the computation of the quantiles of the search duration is more complex. The quantiles, however, have an important impact on the quality of service experienced by the end user. Making some plausible assumptions, we therefore calculate quantiles for the maximum search duration.

The paper is structured as follows. Section 2 describes the concept of DHTs in a Chord

ring using a simple example. The assumptions made in this paper are summarized and explained in detail. In Section 3 the network model is introduced, the distribution of the number of hops used in a search process and the distribution of the search time are calculated accordingly. A simple example as well as parametric studies considering the search time variation are presented in Section 4. Section 5 finally summarizes and concludes the paper.

2. Distributed Hash Tables using Chord Ring Structures

Distributed hash tables (DHTs) represent a decentralized mechanism for associating different kinds of objects and peers with hash values. The most commonly used hash functions are MD5 [14] and SHA1 [13]. A DHT is mainly used to distribute peers and objects as uniformly as possible to the hash functions codomain, i.e. the identifier space. The hash function maps each peer (e.g. by using its IP adress) and each object (e.g. by using the file itself) to a value in the identifier space. As can be seen in Figure 1, a value is assigned to each peer and object, in such a way that peers and objects intermix in the identifier space. Each participating peer is then responsible for all those objects, whose hash values lie

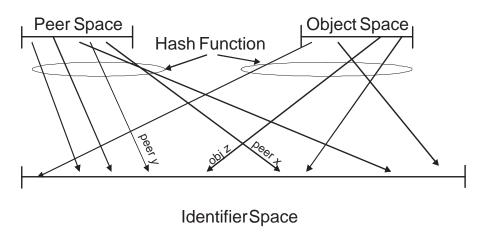


Figure 1: Distributing peers and documents into the identifier space using a hash function

between the peers own hash value and the hash value of the peer immediately preceding the peer. In Figure 1 object z, e.g. is hashed between peer x and its preceding peer y. Information about object z is thus stored at peeer x. To cope with the boundaries of the identifier space the identifier space is transformed into a circle in such a way that the hash values are ascending clockwise in the evolving ring. This ring is called the Chord ring.

Information about a document is thus stored at the first peer, whose hash value succeeds the document's hash value on the Chord ring. For routing purposes a peer knows its immediate successor on the ring. If a peer searches for a document, it will forward the query to its successor, which in turn will forward the query to its own successor until the search hits the peer responsible for the searched document. Once the responsible peer is found, it will transmit the answer directly to the originator, i.e. the peer seeking the information. As a peer needs O(n) messages to complete this kind of search, it also maintains a finger table, i.e. a list of peers called fingers. These fingers are used as shortcuts through the ring to speed up the search process. As shown in [1] the finger table of a peer z consists of $O(\operatorname{Id}(n))$ distinct entries whereby the i-th entry in a peers finger table contains the identity of the first peer that succeeds z's own hash-value by at least 2^{i-1} on the Chord ring. That is, peer z with hash value id_z has its fingers at $id_z + 2^{i-1}$ for i = 1 to $\operatorname{Id}(n)$.

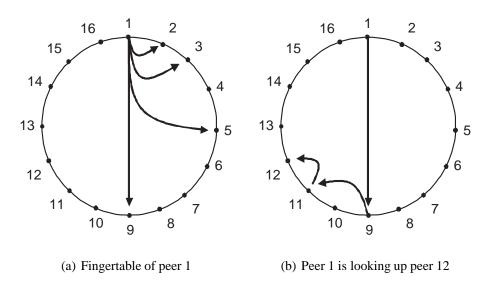


Figure 2: An example Chord-ring with 16 peers

Figure 2 illustrates a simple example using a Chord-ring consisting of 16 peers. As stated above peer 1 has a finger table of size ld(16) = 4. As shown in Figure 2(a) the fingers of peer 1 point to $2(=1+2^{1-1})$, $3(=1+2^{2-1})$, $5(=1+2^{3-1})$ and $9(=1+2^{4-1})$.

To look up a document, peer z is now able to send the query to its finger, whose hash value most immediately precedes the hash value of the document. If the finger is not able to answer the search locally, it forwards the query accordingly. Otherwise, the search is finished and the finger directly returns the answer back to the searching peer z. Figure 2(b) shows a query of peer 1 looking up peer 12. The search is forwarded to peer 9, as peer 9 is peer 1's finger most immediately preceding peer 12. Since peer 9 is not able to

answer the search locally it recursively forwards the query to its finger at peer 11. Again peer 11 is not able to answer the search locally and forwards the query to peer 12, which is finally able to send an answer back to the originator peer 1. This way queries can be answered using $O(\operatorname{Id}(n))$ messages. This kind of search is called recursive, since each peer participating in the search forwards the query recursively to its closest finger. As opposed to iterative queries, where each peer involved in the query reports back to the originator, recursive searches only take about 0.6 times as long according to [11]. We therefore concentrate on recursive lookups for the remainder of this paper.

Since an evaluation by simulation on packet level is very time-consuming for very large populations, we prove the scalability of search queries in oversized Chord rings analytically. In the next section we therefore deduce an analytical performance model making the following two assumptions:

- For the sake of simplicity we assume that each finger entry of a peer always directly hits another peer. That is, a peer z with hash value id_z has its fingers directly at $id_z + 2^{i-1}$ for i = 1 to ld(n).
- We assume a perfect hash function. That is, all peers and documents are distributed
 uniformly in the identifier space. Furthermore, each document is looked up with the
 same probability independent of its location on the ring. In other words, each peer
 will be responsible for the same number of documents and therefore each peer will
 answer the same number of queries.

3. Delay Analysis

In this section the delay distribution function, i.e. the time needed to complete a search in a Chord ring, will be analyzed. Since the physical path delay strongly influences the performance of searches in DHT based P2P systems, the impact of network delay variation is taken into consideration as well. We use the following random variables:

 T_N : describes the delay of a query packet, which is transferred from one peer to a successor peer

 T_A : represents the time needed to transmit the answer from the peer (having the answer) back to the originator

T: describes the total search duration

X: indicates how many times a query has to be forwarded until it reaches the peer having the answer. X will be denoted as the peer distance

H: number of overlay hops needed to complete a search, i.e. the number of forwards of the query plus one hop for the transmission of the answer

n: size of the Chord-ring

We distinguish between T_N and T_A , as the size (and therefore the delay) of a search packet and an answer packet may be unequal. The answer might, e.g. consist of multiple packets containing a detailed reply to the query.

3.1. Computation of Peer Distance Distribution

In this section we compute the probability distribution of the peer distance X. It is needed later on to analyze the distribution of the search duration. On basis of the assumptions made in Section 2 each peer is looked up with the same probability. That is due to the fact that each peer is responsible for the same number of documents and each document is in turn looked up with the same probability. Since a search is recursively forwarded to the closest finger, we are able to calculate the number of hops needed to reach the peer, that answers a specific query. We derive the probability $p_i = P(X = i)$ that a searched peer is exactly i hops away from the searching peer. The next section deals with the special case of peer populations of binary exponential size.

3.1.1. Special Case of Binary Exponential Peer Populations

To provide an overview, we start with Chord rings whose size is a power of 2. In an overlay network of this specific size $n=2^k$, k=ld(n) is an integer and each peer has k distinct fingers. The assumptions made in Section 2 provide that the i-th finger of a peer z is used for searches for all peers whose corresponding hash values fall between $[id_z+2^{i-1},id_z+2^i-1]$ where id_z is the hash value of peer z. Again this can be illustrated using the example in Figure 2(a). In this context the 4th finger of peer 1, which is pointing to peer 9, is responsible for all peers between $[9,16]=[1+2^{4-1},1+2^4-1]$.

Taking this into account, we construct Table 1 consisting of 4 columns. The first column represents the peer distance X. The second column states the number of hops H needed

to complete a search. In the case of X=0 the searched document lies in the same peer. A search answered locally likewise requires 0 hops. To complete a search answered by a peer that is X>0 hops away, however, we need X hops to reach that peer and one additional hop to send the answer back to the originator. Altogether X+1 hops are needed to perform this kind of search. Column 4 finally describes the random variable T representing the time needed to complete such searches by adding X times the delay of a forwarded query packet plus the time needed to transmit the answer back to the originator. The probability $p_i=P(X=i)$ in column 3 is governed by the following theorem:

X	Н	P(X=i)	search time T
0	0	$p_0 = \frac{\binom{ld(n)}{0}}{n} = \frac{1}{n}$	0
1	2	$p_1 = \frac{\binom{ld(n)}{1}}{n} = \frac{ld(n)}{n}$	$T_A + T_N$
2	3	$p_2 = rac{inom{ld(n)}{2}}{n}$	$T_A + T_N + T_N$
:	:	i :	:
i	i+1	$p_i = \frac{\binom{ld(n)}{i}}{n}$	$T_A + \sum_{x=1}^i T_N$
ld(n)	ld(n) + 1	$p_{ld(n)} = \frac{\binom{ld(n)}{ld(n)}}{n} = \frac{1}{n}$	$T_A + \sum_{x=1}^{ld(n)} T_N$

Table 1: Peer distance distribution and search time

Theorem: The probability that the searched peer is exactly i hops away from the searching peer in a Chord ring of size 2^k (and thus with $ld(2^k) = k$ fingers) with symmetric search space and uniformly distributed keys is

$$p_i = P(X = i) = \frac{\binom{k}{i}}{2^k}$$

The proof can be found in Appendix A. The assumptions regarding the symmetric search space and the uniformly distributed keys assure that each peer will be looked up with the same probability and that each finger will directly hit a peer. Since all peers are looked up with the same probability and the total number of fingers remains the same as in a regular Chord ring, the assumption that each finger will directly hit a peer is without further loss of generality.

3.1.2. Arbitrary Number of Peers

So far we considered the special case of a binary exponential peer population. We now extend the model to an arbitrary number of peers and keep the assumptions made in Sec-

tion 2. In a Chord ring of arbitrary size n we have $k = \lceil ld(n) \rceil$ distinct fingers. That is, a Chord ring of this size maintains just as many different fingers as a Chord ring of size $m=2^k$, the next largest power of 2. The *i-th* finger of a peer z still points to the same peer $id_z+2^{\lceil ld(n)\rceil-1}$. In other words we can compare Chord rings of arbitrary size n to Chord rings of binary exponential size m, except that m-n peers are missing between the last finger and the searching peer itself.

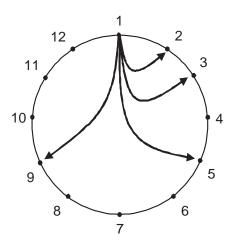


Figure 3: Finger-table of peer 1 in a 12 peer Chord ring

Figure 3 illustrates this issue for a Chord ring of size 12. The figure resembles Figure 2(a) insofar as searches for peers 1 to 8 originating at peer 1 still require the same number of hops. The only difference is that the last finger pointing to peer 9 is now covering less peers and is thus responsible for less searches. On account of this, we divide a Chord ring of arbitrary size into two parts to calculate the peer distance distribution X. The first part consisting of the first 2^{k-1} peers, the second part including the remaining peers. In conjunction with the preceding theorem we conclude the following corollary, calculating the number $f_n(i)$ of peers in a Chord ring of arbitrary size n that are i hops away from the searching peer z:

Corollary: The number $f_n(i)$ of peers in a chord ring of arbitrary size n (and therefore with $\lceil ld(n) \rceil$ distinct fingers) that are i hops away from the searching peer is:

$$f_n(i) = \begin{cases} \binom{k}{i}, & \text{if } n = 2^k \\ \binom{k-1}{i} + f_{n-2^{k-1}}(i-1), & \text{if } 2^{k-1} < n < 2^k \end{cases}$$
 (1)

The corollary exploits the fact that there are no changes in the structure of the first 2^{k-1} peers compared to an independent Chord ring of size 2^{k-1} and recursively calculates the

hops needed for searches covered by the last finger. Note that in the recursive calculation we have to subtract one hop needed to reach the responsible finger. Finally to get p_i in the arbitrary case, $f_n(i)$ will be divided by n, i.e. $p_i = \frac{f_n(i)}{n}$.

3.2. Search Delay Analysis

As a result of the last section we now know the peer distance distribution X. From this we derive the length in hops of the path a particular search-query takes through the network. We also know the probability p_i that a search takes exactly this path. Using these basic relations we can compute the distribution of the search delay as a function of the network delay characteristics. First, the basic relations in our model are illustrated followed by the direct computation of the mean and the variation of the search duration. Section 4 presents some parameter studies to exemplify how the coefficient of variation of the network transmission delay influences the search duration.

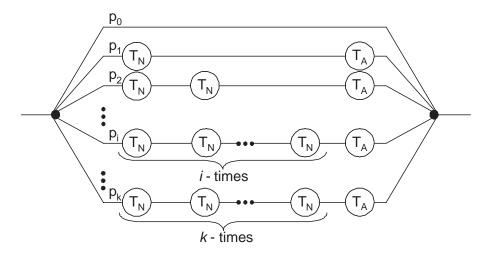


Figure 4: Phase diagram of the search duration T

The phase diagram of the search delay is depicted in Figure 4. A particular path i is chosen with probability p_i where phase i consists of i network transmissions T_N to forward the query to the closest known finger and one network transmission T_A to send the answer back to the searching peer. By means of the phase diagram, the generating function and the Laplace-Transform respectively can be derived to cope with the case of discrete-time or continuous-time network transfer delay.

The mean and the coefficient of variation of the search delay are such:

$$E[T] = \sum_{i=1}^{k} p_i \cdot E[T|k = i] = \sum_{i=1}^{k} p_i \cdot (E[T_A] + i \cdot (E[T_N]))$$

$$E[T^2] = \sum_{i=1}^{k} p_i \cdot E[T^2|k = i]$$

$$= \sum_{i=1}^{k} p_i \cdot (c_A^2 \cdot E[T_A]^2 + i \cdot c_N^2 \cdot E[T_N]^2 + (E[T_A] + i \cdot E[T_N])^2)$$

$$= \sum_{i=1}^{k} p_i \cdot (VAR[T_A] + i \cdot VAR[T_N] + (E[T_A] + i \cdot E[T_N])^2)$$

and

$$c_T^2 = \frac{E[T^2] - E[T]^2}{E[T]^2}$$

4. Numerical Results

In this chapter we present numerical results to illustrate the dependency of the search duration on the variation of the network transfer delay and to give insight into the scalability of the Chord-based file sharing mechanism. First we will show the mean and the coefficient of variation of the search delay. Subsequently, the shape of the search delay distribution function will be discussed, followed by the quantile analysis, i.e. the guaranty that α percent of searches will need less than t seconds.

Regarding the results in this section, the delay T_N is assumed to be identical to the delay T_A . To unify the following parametric study the delay T_N is further modelled by means of a two-parameter negative-binomially distributed random variable. If not stated otherwise, the mean $E[T_N]$ of T_N is 50ms and the coefficient of variation c_{T_N} of T_N is set to 1.

Figure 5 shows the mean search delay as a function of the size of the Chord ring. We can observe that the search delay rapidly increases at smaller values of n, but stays moderate for very large peer populations. The curve is not strictly monotonicly increasing as expected since a small decrease can be seen when the population n just exceeds a binary exponential value 2^i . This effect can be explained as follows: Once the size of the population crosses the next power of 2, the finger table of each peer grows by one entry. That

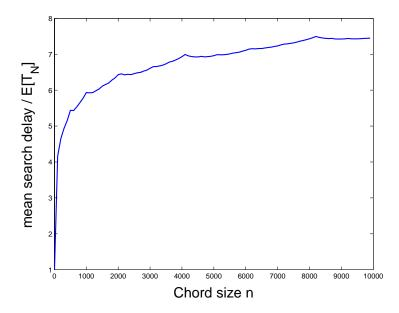


Figure 5: Impact of the Chord size on the mean search delay

is, there is one additional peer that can be reached using only one hop. Thus, the mean search duration slightly decreases at this point.

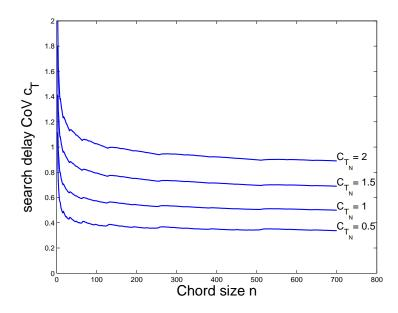


Figure 6: Search delay variation as a function of the peer population

The coefficient of variation c_T of the search delay T is depicted in Fig. 6 as a function of the peer population, for different transmission delay coefficients of variation. The variation of the search duration increases with c_{T_N} . However, it decreases as the Chord size increases, due to the increasing number of hops needed in larger Chord populations.

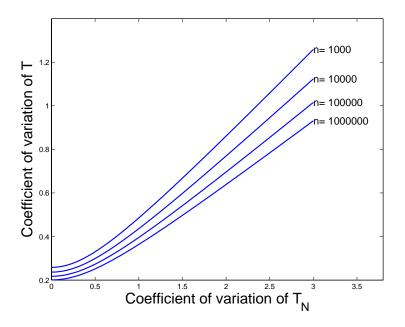


Figure 7: Dependency of c_T on c_{T_N}

This effect is also illustrated in Fig. 7, where the dependency of c_T on c_{T_N} is analyzed. Again it can be seen that c_T is smaller than c_{T_N} . The size of the Chord population itself has a comparatively small effect on c_{T_N} .

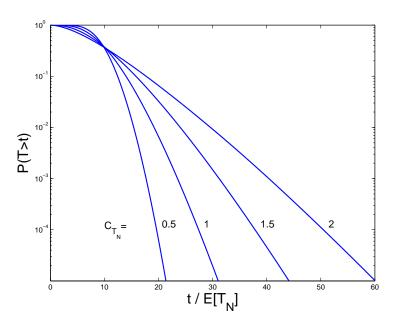


Figure 8: Distribution function of search delay

In Figures 8 and 9 we study the dependence of the entire distribution function of the search delay on the network latency variation c_{T_N} and the peer population n, respectively. The

size of the peer population in Figure 8 is set to 10^5 peers. As expected, the probability that a search takes longer increases together with the coefficient of variation of the network latency c_{T_N} . The curves in Figure 8 intersect as they share the same mean $E[T_N]$ but have different coefficients of variation c_{T_N} .

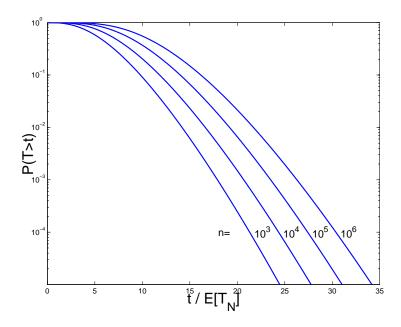


Figure 9: Distribution function of search delay

Figure 9 proves the scalabilty of the search delay. By increasing the size of the Chord ring from 10^3 peers to 10^6 peers the search delay distribution does not escalate exponentially but increases by a linear factor. The chosen values of n correspond approximately to current file sharing networks like the edonkey network.

Figures 10 and 11 depict the quantile of the search delay T. In Figure 10 different quantiles for the search delay are taken as a parameter. For example the curve with the 99%-quantile indicates that 99 percent of search durations lie below that curve. For a peer population of, e.g., n=3000 in 99 percent of all cases the search delay is less then roughly 15 times the average network latency. It can be seen that the curves indicate bounds of the search delay, which can be used for dimensioning purposes, e.g. to know the quality of service in a search process with real-time constraints like looking at a phone directory, taking into account the patience of the users. Compared to the mean of the search delay the quantiles of the search delay are on a significantly higher level. Still the search delay scales in an analogous manner for the search delay quantiles.

Figure 11 depicts the 99%-quantile of the search delay, again with the coefficient of vari-

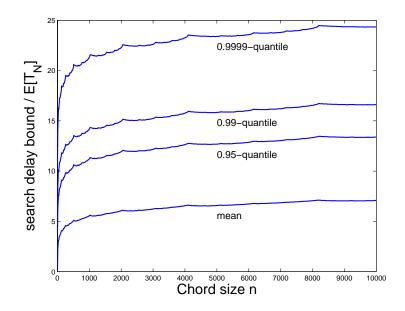


Figure 10: Search delay quantile

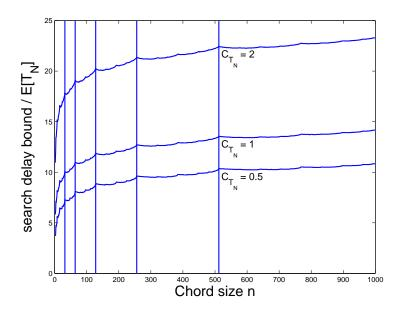


Figure 11: Influence of CoV of T_N on search delay quantile

ation of T_N as a parameter. There are five vertical lines at n=512, 256, 128, 64, and 32 to point out the previously mentioned oscillations at $n=2^i$. The larger c_{T_N} we chose, i.e. the more variation there is in the network delay, the larger is the 99%-quantile of the search duration. It is therefore more difficult to guaranty Service Level Agreements in networks with larger delay variation. Time outs, e.g. have to be set to higher values accordingly.

5. Conclusion and Outlook

A file sharing system based on the Chord ring is considered in this paper. It is assumed to form the basic architecture for services like distributed directory search with real-time requirements. We compute the distribution function of the search delay as seen from a user entering a search query to a peer in the Chord ring. Numerical results are used to illustrate the dependence of the search duration on the variation of the network transfer delay and to analyze the scalability of the Chord-based file sharing mechanism. The analysis also gives insight into the quantiles of the search delay, which can be used for system dimensioning purposes.

Recent Chord implementations apply proximity neighbor selection [2] to decrease the latency by choosing nodes nearby a finger whose round trip time is smaller. They are used as routing table entries to decrease the lookup latency. In future work we will analyze the impact of this mechanism on the absolute time needed to complete a search in a Chord based P2P-overlay network. The general shape of the curves presented in Section 4, however, is expected to remain unchanged.

Acknowledgements:

The authors would like to thank Dirk Staehle, Kurt Tutschku and Kenji Leibnitz for the helps and discussions during the course of this work.

A. Proofs

Theorem: The probability that the searched peer is exactly i hops away from the searching peer in a Chord ring of size 2^k (and thus with $ld(2^k) = k$ fingers) with symmetric search space and uniformly distributed keys is

$$p_i = P(X = i) = \frac{\binom{k}{i}}{2^k}$$

Proof: We argue by induction.

Basis: For k=0, in a ring with $2^0=1$ node, there is exactly $1=\binom{0}{0}$ node, that is 0 hops away from the only peer z. Therefore $p_0=\frac{\binom{0}{0}}{2^0}$

For k=1, in a ring with $2^1=2$ nodes, there is exactly $1=\binom{1}{0}$ node, that is 0 hops away from peer z and exactly $1=\binom{1}{1}$ node, that is 1 hop away from peer z. Therefore $p_0=\frac{\binom{1}{0}}{2^1}$

and
$$p_1 = \frac{\binom{1}{1}}{2^1}$$
.

Induction hypothesis: Assume the theorem is true for $y \le k$

Induction step: Prove the theorem is also true for k + 1

To calculate the number of peers that are i hops away from a peer z in a chord ring of size 2^{k+1} , we divide the chord ring into two parts consisting of the first 2^k and the last 2^k peers respectively. We then calculate the number of peers that are i hops away from peer z in those two parts of the original ring and simply add those two numbers up.

First 2^k nodes: In a chord ring of size 2^{k+1} a peer z has k+1 fingers. The first k fingers are responsible for the first 2^k nodes. By induction hypothesis there are exactly $\binom{k}{i}$ peers that are i hops away from peer z in this part of the ring.

Last 2^k nodes: The (k+1)-th finger covers the remaining 2^k peers in the original chord ring. By induction hypothesis there are exactly $\binom{k}{m}$ peers that are m hops away from the (k+1)-th finger in this part of the ring. Since the (k+1)-th finger is exactly 1 hop away from peer z, there are $\binom{k}{i-1}$ peers in this part of the ring that are i hops away from peer z (one hop to reach the finger-peer and i-1 hops to reach the corresponding peer).

Altogether there are $\binom{k}{i}+\binom{k}{i-1}=\binom{k+1}{i}$ peers that are exactly i hops away from peer z. Since there are 2^{k+1} peers the probability that another peer is exactly i hops away from peer z is $p_i=\frac{\binom{k+1}{i}}{2^{k+1}}$

Conclusion: Together, the basis and the induction step imply that the theorem holds for all possible cases, i.e., in a chord ring of size $n=2^k$ the probability that the searched peer is exactly i hops away from the searching peer z is $p_i = \frac{\binom{ldn}{i}}{n}$

References

- [1] Ion Stoica et al., *Chord: A Scalable Peer-to-peer Lookup Service for Internet Appli*cations, ACM SIGCOMM 2001, San Diego, CA, August 2001
- [2] Krishna Gummadi et al., *The Impact of DHT Routing Geometry on Resilience and Proximity*, ACM SIGCOMM 2003, Karlsruhe, Germany, August 2003
- [3] David Liben-Nowell, Hari Balakrishnan, and David Karger, *Analysis of the Evolution of Peer-to-Peer Systems*, ACM Conf. on Principles of Distributed Computing (PODC), Monterey, CA, July 2002

- [4] David Liben-Nowell, Hari Balakrishnan, and David Karger, *Observations on the Dynamic Evolution of Peer-to-Peer Networks*, 1st Workshop on P2P Systems and Technologies, Cambridge, MA, March 2002
- [5] Krishna Gummadi et al., *The Impact of DHT Routing Geometry on Resilience and Proximity*, SIGCOMM 2003, Karlruhe, Germany, August 2003
- [6] Overnet/Edonkey website: http://www.edonkey2000.com/
- [7] Kazaa website: http://www.kazaa.com/us/index.htm
- [8] Gnutella website: http://www.gnutelliums.com/
- [9] Petar Maymounkov and David Mazieres, *Kademlia: A peer-to-peer information system based on the XOR metric*, In Proc. of IPTPS, 2002
- [10] David Karger et al., Consistent Hashing and Random Trees: Distributed Caching Protocols for Relieving Hot Spots on the World Wide Web, Proceedings of the 29th Annual Symposium on the Theory of Computing, El Paso, Texas, May 1997
- [11] Frank Dabek et al., *Designing a DHT for Low Latency and High Throughput*, Proceedings of the ACM/USENIX Symposium on Networked Systems Design and Implementation, March 2004
- [12] H. de Meer, K. Tutschku, P. Tran-Gia, *Dynamic Operation in Peer-to-Peer Overlay Networks*, Praxis der Informationsverarbeitung und Kommunikation Special Issues on Peer-to-Peer Systems, 2003
- [13] FIPS PUB 180-1, Secure Hash Standard, Federal Information Processing Standards Publication 180-1, April 1995
- [14] R. Rivest, RFC 1321 The MD5 Message-Digest Algorithm, April 1992