©2006 IEEE. Personal use of this material is permitted. Permission from IEEE must be obtained for all other uses, in any current or future media, including reprinting/republishing this material for advertising or promotional purposes, creating new collective works, for resale or redistribution to servers or lists, or reuse of any copyrighted component of this work in other works. The definitive version of this paper has been published in 2nd Conference on Next Generation Internet Design and Engineering (NGI 2006), 2006, 10.1109\/ngi.2006.1678257.

# Adaptive Bandwidth Allocation: Impact of Routing and Load Balancing on Tunnel Capacity Requirements

Jens Milbrandt, Korbinian Humm

Dept. of Distributed Systems, Inst. of Computer Science
University of Würzburg
Am Hubland, 97072 Würzburg, Germany

Email: {milbrandt,humm}@informatik.uni-wuerzburg.de

http://www3.informatik.uni-wuerzburg.de/staff/milbrandt/

Abstract—In this paper, we consider adaptive bandwidth allocation (ABA) within capacity tunnels as an effective means for multi-hour network design. Traffic engineering (TE) tunnels established in a network from border-toborder (b2b) can be used not only for route pinning between ingress/egress node pairs but also for efficient implementation of resilient network admission control. If static bandwidth allocation (SBA) based on peak-rate traffic assumptions is used to dimension the b2b tunnels, fluctuations of the network traffic can lead to under- or overprovisioning of network capacity within the tunnels. If ABA is used instead, the tunnel sizes are continuously adapted to current traffic conditions. The efficient use of network capacity assigned to TE tunnels strongly depends on the structure of these tunnels. Therefore, the contribution of this paper is an assessment of the bandwidth savings achievable with ABA in comparison to SBA for various tunnel structures with different path layouts and load balancing strategies. Our results show that the capacity savings due to ABA depend on the routing and load balancing schemes provisioned in the network and that these savings may be increased by appropriately chosen tunnel implementations.

*Index Terms*—Bandwidth allocation, capacity tunnels, routing, load balancing, multi-hour network design.

# I. INTRODUCTION

Internet service providers (ISPs) are facing two major challenges today, namely the permanent increase of traffic and the common request for Quality of Service (QoS). To master the first issue and to guarantee the second, ISPs must avoid congestion in their networks at any cost. This can be achieved by means of traffic engineering (TE). Configurable capacity tunnels, aka. TE tunnels, are a popular means for TE within autonomous system (AS) networks of today's Internet because most emerging network technologies support them. In (generalized) multi-protocol label switching (G)MPLS [1], [2],

label switched paths (LSPs) associated with a guaranteed bandwidth are established through a network thereby pinning the traffic to predetermined routes [3]. Capacity tunnels might further be used to implement network admission control (NAC) which is used to limit the traffic transported from border-to-border (b2b) through a network [4]. If the tunneling concept and NAC are combined, the TE tunnels - we then call them borderto-border budgets (BBBs) - become load-controlled. In contrast to a single LSP, a BBB can consist of a loadbalanced multi-path between border nodes. Per-flow AC is then performed only at the tunnel ingress routers based on the capacity of the BBBs. We call the corresponding NAC mechanism, the border-to-border budget based NAC (BBB NAC) [4]. In the following, we explain the problem considered in this work, give an overview of related work, and characterize the structure of this paper.

We imagine a network scenario where admission-controlled TE tunnels are established between each ingress/egress router pair. If the capacity of a tunnel does not suffice to accomodate another flow, further flows are blocked to ensure that the QoS of flows already admitted to that tunnel is maintained. With static bandwidth allocation (SBA), the tunnels have fixed sizes, i.e., they do not adapt to traffic fluctuations. Therefore, they must be dimensioned to cope with the busy-hour traffic which can lead to inefficient use of tunnel-bound network capacity at secondary times. This potential inefficiency can be avoided if adaptive bandwidth allocation (ABA) is applied to the tunnels.

The problem of efficient resource utilization is part of the general network design problem [5] which covers, next to bandwidth allocation [6], [7], many more issues such as traffic estimation [8], multi-hour network design [9]–[11], capacity dimensioning [12], routing [13], and combinations thereof [14], [15]. As a consequence, the

network design problem has been studied in the literature from many varying perspectives and in context of many different underlying network technologies.

The performance gain of ABA compared to SBA can be measured in different ways. Given a traffic model and a specified network topology with predetermined link capacities, the resulting b2b flow blocking probabilities can be calculated. This is the conventional approach which has been studied intensely in the context of call blocking analysis in multi-service ATM networks [12], [16], [17] and multi-layer architectures [18]. In contrast, our method tries to quantify the performance gain of ABA compared to SBA by means of bandwidth savings achievable with ABA. Given a traffic model, a network topology, and a targeted b2b blocking probability, we determine the required capacitities for the TE tunnels and compute the corresponding link capacities and, finally, the resulting entire network capacity. In previous work, we investigated the bandwidth savings potential of ABA applied to simple single path capacity tunnels with regard to an opportunistic traffic model [19] and to different dynamic traffic models [20] which are more realistic for wide area networks. In this paper, we want to investigate the impact of routing and load balancing alternatives for TE tunnel streutures on the bandwidth savings potential of ABA. To the best of our knowledge this is the first series of papers in the literature trying to quantify the performance gain of ABA compared to SBA by bandwidth savings. From our point of view this evaluation method yields more practical results with regard to a monetary savings than the comparison of blocking probabilities.

The remainder of this paper is structured as follows: In Section II, we briefly review the BBB NAC and the SBA approach for the dimensioning of the TE tunnels, aka. BBBs. Section III describes possible implementations of ABA in existing networks. In Section IV, the bandwidth savings potential of ABA is investigated for a test network and various capacity tunnel implementations determined by different routing and load balancing options. Finally, Section VI concludes this work.

# II. BORDER-TO-BORDER BUDGET BASED NETWORK ADMISSION CONTROL (BBB NAC)

We briefly review the BBB NAC architecture and explain how network capacity is assigned to the BBBs.

## A. Network Architecture with BBB NAC

For our investigations, we consider a network architecture as shown in Fig. 1. This architecture uses a tunnel-based admission control scheme called the

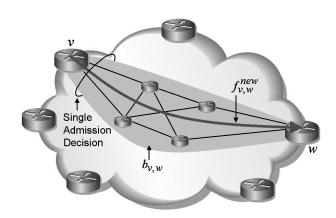


Fig. 1. Network architecture with BBB NAC using multi-path capacity tunnels

BBB NAC which, among several fundamentally different network admission control (NAC) approaches [4], has been elaborated in the project KING (Key components for the Internet of the Next Generation) [21], [22]. During this project, the BBB NAC has been implemented successfully in the testbed due to its technical simplicity and resource efficiency.

In a KING network, BBBs  $b_{v,w}$  are defined between each two border routers v and w (cf. Fig. 1). BBB NAC entities are located at the network egde. They admit flows from v to w recording their requested rates and reject flows if their requested rates exceed the remaining free capacity of  $b_{v,w}$ . An advantage of the BBB NAC is that it does not induce states inside the core of the network. This feature is certainly desired with regard to scalability and resilience reasons. The network capacity assigned to  $b_{v,w}$  is exclusively dedicated to the corresponding b2b traffic aggregate  $g_{v,w}$  and can not be used for traffic with different ingress or egress router. Figure 1 illustrates that a new flow  $f_{v,w}^{new}$  passes only a single AC procedure at the network edge for a specific BBB  $b_{v,w}$ . Admitted traffic flows might than be distributed among the partial paths of the illustrated virtual capacity tunnel from v to w.

The BBB NAC can be implemented in various forms, e.g. using label switched paths (LSPs) as single path TE tunnels associated with guaranteed bandwidths. For e.g. an IP-based network architecture, the traffic might be carried on equal cost multi-paths. Basically, the BBB NAC can use any tunnel implementation in terms of path layout and corresponding load balancing. Therefore, we investigate in Section IV different tunnel implementations and their impact on the bandwidth savings potential of ABA.

#### B. Tunnel Dimensioning with Static Bandwidth Allocation

The BBBs require enough capacity to carry the expected traffic with a sufficiently low flow blocking probability. To reduce the computational effort, the tunnel dimensioning for SBA and ABA does not consider resilience aspects but it can easily be extended for that purpose [4].

The required capacity for BBB  $b_{v,w}$  is calculated to carry the expected offered load  $a_{v,w}$  with a sufficiently low flow blocking probability. We assume a Poisson model for the flow arrivals and a generally distributed holding time. Traffic flows make rate requests of different sizes which increases the variance in our traffic model. These are appropriate assumptions for a multirate real-time multimedia Internet [23], [24]. The wellknown Kaufman-Roberts algorithm [25] computes the flow blocking probability given the offered load and the link capacity. Our algorithm for tunnel dimensioning inverts this formulae in an efficient way such that we can determine the required capacities of all BBBs. The required capacity for a specific link is then calculated by summing up the capacities of all budgets whose aggregates are transported over that link, i.e., the routing and load balancing information comes into play.

In practice, the sum of all required link capacities is easier to compare than effective flow blocking probabilities for the b2b aggregates. Therefore, we use our network dimensioning approach to evaluate the performance gain of ABA vs. SBA in Section IV for differently structured capacity tunnels implementing a certain routing and load balancing scheme.

# III. IMPLEMENTATION OF ADAPTIVE BANDWIDTH ALLOCATION (ABA)

We evaluate the performance of ABA within TE tunnels by network dimensioning as will be described in Sec. IV. However, ABA has to be implemented somehow for existing networks for which the topology, link capacities, traffic matrix estimates, and information about applied routing and load balancing schemes are given. Therefore, we first explain the architectural requirements for these networks using ABA, then we describe two concepts which implement ABA.

## A. Network Requirements

Our goal is a fair assignment of network capacity to the TE tunnels such that each b2b traffic aggregate has almost the same blocking probability. If the loads of the aggregates change, an ABA mechanism has to reassign the network capacity to the tunnels in order to keep the blocking probabilities balanced. To trigger the capacity reassignment, we need a qualified feedback from the network about the current traffic aggregates and their blocking probabilities. Basically, both can be acquired through measurements. However, there are two reasons why we do not measure the blocking probabilities directly. Firstly, blocking probabilities are usually in the order of  $10^{-3}$  or below and a relatively long time is required to get a good estimate. Secondly, we want to detect situations with high blocking probabilities before they actually occur in order to avoid them. Therefore, we rather observe the time-variant traffic matrix and calculate the blocking probabilities using the Kaufman-Roberts algorithm. The details on the calculation procedure which is explained in [4] are omitted due to the lack of space. We know that traffic matrix estimation is a difficult problem [8] but e.g. LDP statistics can provide sufficient support to derive an appropriate estimate of the current traffic matrix [26].

An intelligent entity is required to gather all the network monitoring information and to calculate thereon the necessary tunnel capacities. This entity might also be used to remotely (re-)configure the tunnels in the network. In contrast to, e.g., a bandwidth broker, the entity might be implemented such that it is not vital to normal network operation. If so, the tunnel capacity assignment procedure can be performed offline.

#### B. Concepts for Adaptive Bandwidth Allocation

In the following, we suggest two ABA concepts for the assignment of network capacity to the TE tunnels. They both adapt the tunnel capacities to the current traffic demands but differ in their implementation, signaling, and processing complexity. We only describe them briefly since the details and the comparison of the concepts can be found in [19].

1) Complete Capacity Reassignment (CCR): If triggered, this method recalculates and reconfigures all tunnels in the network. There are two options to define a trigger. The most intuitive is to iterate the CCR in regular time intervals and thus independent of the current network state. A small iteration interval requires much computation power and causes high signaling and configuration effort while a long iteration interval may lead to large response times in case of traffic changes and to unbalanced blocking probabilities. Both extremes must be avoided. Another option is to explicitly trigger the CCR whenever the blocking probability of one or more tunnels leave a predefined tolerance interval. This interval provides an upper and lower bound for its corresponding blocking probability. CCR is triggered only if the current blocking probability changes significantly,

i.e., if it leaves its tolerance interval. The trigger for CCR can therefore be a capacity under- or overprovisioning in the TE tunnels.

2) Selective Capacity Reassignment (SCR): This concept requires tolerance intervals for the blocking probabilities of the b2b traffic aggregates as previously described. When the network capacity is assigned for the first time, all TE tunnels are dimensioned such that the corresponding blocking probabilities result to planned values, e.g.  $10^{-3}$  for all aggregates. The network capacity not initially assigned to the tunnels is retained in a free resource pool. If, by the time, some blocking probabilities leave their tolerance intervals, only the capacity of affected tunnels is adapted by acquiring more capacity from the free resource pool or by returning excessive capacity to it. This reduces the overall computation, signaling, and configuration effort. If the free resource pool is depleted, all tunnels are reinitialized.

#### IV. PERFORMANCE EVALUATION OF ABA

With SBA, the capacity of each TE tunnel must be dimensioned for its corresponding busy hour aggregate. The benefit of ABA consists of potential bandwidth savings that are due to temporal fluctuations of the traffic demands. In general, a link carries the traffic of various aggregates. If the busy hours of different aggregates occur at different times, less capacity may be required on a link if the TE tunnels adapt to their current demands. The bandwidth saving results in [19], [20] are restricted to simple single path tunnels. Therefore, we quantify them in this section for different tunnel implementations, i.e. for TE tunnels that consist of multi-paths combined with different load balancing options.

# A. Evaluation Design

We use a network dimensioning approach and compare the overall network capacities required for ABA and SBA. Figure 2 shows our test network. The nodes are located in different time zones and the population of the associated cities and their surroundings are given. For the evaluation of bandwidth savings, we require static and dynamic traffic demand models. Therefore, we first describe the construction of a static demand matrix proportional to the city sizes in Fig. 2. Then we derive dynamic demand matrices by oscillating the offered load between each ingress/egress node pair according to their time-dependent user activity.

1) Static Demand Matrices: Based on the average b2b offered load  $a_{b2b}$  and the number of border nodes  $|\mathcal{V}|$ , we define the overall offered network load  $a_{tot} = a_{b2b}$ .

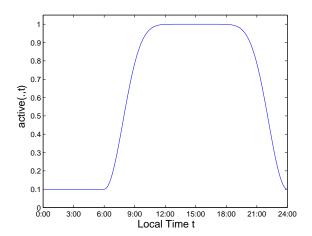


Fig. 3. Node activity over 24 hours

 $|\mathcal{V}| \cdot (|\mathcal{V}| - 1)$ . For each pair of ingress/egress nodes v and w, we define a static offered load

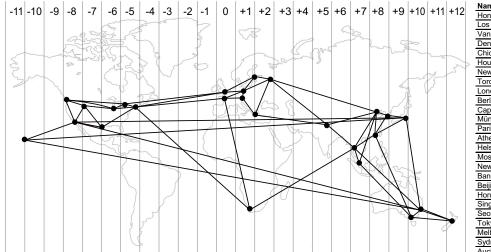
$$a_{v,w} = \begin{cases} \frac{a_{tot} \cdot \pi(v) \cdot \pi(w)}{\sum_{x,y \in \mathcal{V}, x \neq y} \pi(x) \cdot \pi(y)} & \text{if } v \neq w \\ 0 & \text{if } v = w \end{cases}$$
 (1)

where  $\pi(v)$  is the population of city  $v \in \mathcal{V}$ . We then declare the loads  $a_{v,w}$  as busy hour loads and scale them simultaneously by the setting of  $a_{b2b}$ . The resulting static demand matrix  $\mathcal{A} = [a_{v,w}]_{v,w \in \mathcal{V}}$  contains the offered loads measured in Erlang between each two TE tunnel endpoints. To obtain a real traffic matrix in terms of an instantaneous traffic pattern, the loads  $a_{v,w}$  must be multiplied with a mean flow size. For our investigations we use traffic aggregates comprising three different flow sizes with a mean of 768Kbit/s.

2) Dynamic Demand Matrices: For the construction of dynamic traffic matrices, we define for each node  $v \in \mathcal{V}$  an activity function that depends on the coordinated universal time (UTC) t and the time zone of v:

active
$$(v,t) = \begin{cases} 0.1 & \text{if } \mathcal{L}(v,t) \in [0.00; 6.00) \\ 1 - 0.9 \cdot \left(\cos\left(\frac{(\mathcal{L}(v,t) - 6h)\pi}{18h}\right)\right)^{10} \text{ else} \end{cases}$$

The function  $\mathcal{L}(v,t)=(t+\tau(v)+24) \text{mod } 24 \ \forall t \in [0:00;\ 24:00)$  calculates the local time at node  $v \in \mathcal{V}$  at UTC t with  $\tau(v)$  being the time zone offset for v. The activity function is illustrated in Fig. 3. The curve shows the percentage of active population of border router v depending on the local time t. Based on the activities at nodes v and w, we now define time-dependent aggregate loads  $a_{v,w}(t)$ . In [20], we identified three simple options to let these loads fluctuate over time t. Hence, the offered load for each b2b relationship can be made



Name	Population	Timezone
Honolulu	378.155	-11
Los Angeles *	3.798.981	-8
Vancouver *	545.671	-8
Denver *	560.415	-7
Chicago *	2.886.251	-6
Houston *	2.009.834	-6
New York *	8.084.316	-5
Toronto *	2.481.494	-5
London *	6.638.109	0
Berlin *	3.388.434	1
Cape Town	2.415.408	1
München *	1.227.958	1
Paris *	2.125.246	1
Athens *	745.514	2
Helsinki *	1.027.305	2
Moscow *	10.101.500	3
New Delhi	12.791.458	4
Bangkok	6.320.174	6
Beijing	13.820.000	7
Hong Kong	6.708.389	7
Singapore	4.017.733	7
Seoul	9.895.972	8
Tokyo	8.134.688	8
Melbourne	3.366.542	9
Sydney	3.997.321	9
Auckland	406 000	11

Fig. 2. Topology, time zones, and population of our world-spanning test network

proportional (1) to the active population at the ingress v, referred to as linearity to provider activity (LPA), (2) to the active population at the egress w, referred to as linearity to consumer activity (LCA), or (3) to the active population at both, ingress v and egress w, referred to as linearity to provider and consumer activity (LPCA). Detailed information about any of these models can be found in [20]. The first two models provide similar demand matrices since they are symmetric approaches. For the sake of simple comparison of different tunnel implementations, we restrict our presented results to the last, i.e., the LPCA model. With LPCA the offered load is proportional to the provider and the consumer activity, i.e.,  $a_{v,w}(t) = a_{v,w} \cdot active(v,t) \cdot active(w,t)$ . The corresponding dynamic demand matrix is A(t) = $[a_{v,w}(t)]_{v,w\in\mathcal{V}}$ . LPCA traffic may be caused e.g. by peerto-peer applications, where content is exchanged among peers controlled by human beings. The peers may request and offer contents at the same time.

#### B. Tunnel, Link, and Network Capacity Dimensioning

We compare the required network capacity for ABA and SBA. In both cases, we first dimension the TE tunnel capacities with regard to a blocking probability of  $10^{-3}$ , the respective static and dynamic demand matrices, and the routing and load balancing characteristics of the tunnel implementations. Then we assign capacities to the links as required by the previously determined tunnel capacities and, finally, we calculate the overall required network capacities for ABA and SBA.

1) Capacity Dimensioning for SBA: The demand matrix  $A_{max} = [max_t(a_{v,w}(t))]_{v,w \in \mathcal{V}}$  contains for each b2b

aggregate its maximum offered load over all times t. Taking the mean flow size into account, these values have to be supported by the TE tunnels with statically assigned capacity. The capacity  $c_l$  of link l is then calculated as the sum of capacities of those tunnels whose aggregates are carried on l. In our former experiments we used single-path routing. With multi-path routing, only the fractions of the aggregates transported on the links must be respected. Finally, we calculate the sum  $\mathcal{C}_{tot}^{SBA}$  of the maximum link capacities  $c_l$  as the overall required network capacity for SBA.

2) Capacity Dimensioning for ABA: We reoptimize the network every 5 minutes during a 24 hours day cycle. More precisely, we redimension the TE tunnels based on the dynamic demand matrices  $\mathcal{A}(t=i\cdot 5 \text{ min})$  which yields time-dependent link capacities  $c_l(t)$ . Hence, the actually required link capacity is the maximum of all link capacities at any time t, i.e.,  $c_l = max_t(c_l(t))$ . Finally, we calculate the sum  $\mathcal{C}_{tot}^{ABA}$  of the maximum link capacities  $c_l$  as the overall required network capacity for ABA.

# V. Numerical Results for Different Tunnel Implementations

The performance measures in our studies are the overall required network capacity  $\mathcal{C}_X^Y$  and the bandwidth savings  $\mathcal{B}_X$  for ABA compared to SBA. We calculate them, given the traffic demand model presented in Sec. IV-A.2, for a blocking probability of  $10^{-3}$  and different capacity tunnel implementations  $X \in \{SPF, ECMP, xECMP, kSPMe, kSPMr\}$  and bandwidth allocation methods  $Y \in \{SBA, ABA\}$ . In the following,

we describe the different tunnel implementations investigated in our experiments and give numerical evidence of their bandwidth savings potentials for ABA.

A tunnel is most simply implemented by mapping it on a single path between an ingress and an egress node according to, e.g., the shortest path first (SPF) principle. An ECMP-based tunnel consists of an equal cost multi-path (ECMP) as defined in [27]. xECMP tunnels represent a kind of relaxed ECMP tunnels, i.e., all partial paths no longer than x-times the shortest possible path are joined in the xECMP tunnel structure. This tunnel implementation can be deployed by appropriately set link weights and may be reasonable for networks where only few equal cost paths between routers exist. Since parameter x is critical to the packet packet delay experienced in the network, we restrict its values to  $x \in [1.0, 2.0]$  and use a hopcount metric. kSPMe and kSPMr tunnels are based on the concept of the self-protecting multi-path (SPM) introduced in [28]. According to parameter k, a kSPM tunnel consists of the k link- and node-disjoint shortest paths [29], [30] between tunnel in- and egress nodes. These k shortest paths might certainly have different lengths. For a kSPMe tunnel, its traffic load is distributed equally among all k partial paths. For a kSPMr tunnel, the traffic load is distributed reciprocally to the partial path lengths, i.e., shorter partial paths carry larger traffic load shares than longer partial paths.

#### A. SPF vs. ECMP Tunnel Implementation

Tables I and II show the overall required network capacities  $\mathcal{C}_X^Y$  and the bandwidth savings  $\mathcal{B}_X$  for SPF and ECMP tunnel implemenations, respectively. The results are calculated for different b2b offered loads  $a_{b2b}$ . Both, the required network capacities and the bandwidth savings, increase with a rising offered load. For values  $a_{b2b} \leq 10^4$ ,  $C_X^Y$  scales sub-proportionally with  $a_{b2b}$ which is due to the superior economy of scale of larger links. For values  $a_{b2b} \ge 10^4$  the achievable multiplexing gain diminishes and  $\mathcal{C}_X^Y$  scales almost linearly with  $a_{b2b}$ . This holds for SPF as well as for ECMP tunnels. Likewise, the bandwidth savings  $\mathcal{B}_X$  first increase overproportionally with the offered load and then converge slowly to a maximum of about 17.8% for SPF tunnels and 20.1% for ECMP tunnels. Therefore, ECMP tunnels are slightly more effective in connection with ABA than SPF tunnels. Please note that the values for  $\mathcal{C}_{SPF}^{SBA}$ and  $C_{ECMP}^{SBA}$  are identical per definition. In contrast, less overall network capacity is required for ECMP compared to SPF tunnels if ABA is used instead of SBA, i.e.  $\forall a_{b2b}: \mathcal{C}_{ECMP}^{ABA} < \mathcal{C}_{SPF}^{ABA}.$  If the tunnels are implemented as ECMPs, the network links need on average less

TABLE I NETWORK CAPACITY REQUIREMENTS AND BANDWIDTH SAVINGS  ${\tt FOR~SPF~tunnels}$ 

$a_{b2b}$	$\mathcal{B}_{SPF}$	$\mathcal{C}_{SPF}^{SBA}$	$\mathcal{C}_{SPF}^{ABA}$
1E+01	9.69%	1.85E+07	1.67E+07
1E+02	14.47%	6.78E+07	5.80E+07
1E+03	16.82%	4.44E+08	3.69E+08
1E+04	17.54%	3.88E+09	3.20E+09
1E+05	17.73%	3.74E+10	3.08E+10
1E+06	17.79%	3.71E+11	3.05E+11

TABLE II  $\label{eq:limit} \textbf{NETWORK CAPACITY REQUIREMENTS AND BANDWIDTH SAVINGS}$  FOR ECMP TUNNELS

$a_{b2b}$	$\mathcal{B}_{ECMP}$	$\mathcal{C}_{ECMP}^{SBA}$	$\mathcal{C}_{ECMP}^{ABA}$
1E+01	11.00%	1.85E+07	1.64E+07
1E+02	16.39%	6.78E+07	5.67E+07
1E+03	19.00%	4.44E+08	3.60E+08
1E+04	19.77%	3.88E+09	3.12E+09
1E+05	19.97%	3.74E+10	2.99E+10
1E+06	20.03%	3.71E+11	2.96E+11

capacity which is explained by the composition of the traffic carried on these links. For SPF tunnels, we have on average 15 integral aggregates carried on a link, whereas for ECMP tunnels, we have 28 partial aggregates in the mean. Splitting the aggregates leads to a more evenly balanced load which reduces the average required link capacity.

# B. xECMP Tunnel Implementation

Figure 4 shows the required network capacities  $\mathcal{C}^Y_{xFCMP}$  and the bandwidth savings  $\mathcal{B}_{xECMP}$  achievable with xECMP tunnels for different values of the relaxation parameter x. Here, we set the offered b2b load  $a_{b2b} = 10^4$  Erlang. From previous investigations (cf. Sec. V-A) we know that the multiplexing gain for  $a_{b2b} \ge$ 10<sup>4</sup> is widely exploited and therefore does not influence the illustrated results. Increasing parameter x from 1.0to 1.2 and from 1.8 to 2.0 has no impact on  $\mathcal{C}^{Y}_{x\!E\!C\!M\!P}$  and  $\mathcal{B}_{xECMP}$  because the structures of the xECMP tunnels do not change for these transitions of x. In contrast, the bandwidth savings and capacity requirements rise continuously for values x between 1.2 to 1.8. The reason for the growing capacity requirements is the increased average path length in the xECMP tunnels. From x = 1.2to x = 1.8 the average number of links per xECMP tunnel rises from 4 to 30 and, simultaneously, the average number of aggregate shares per link rises from 28 to 183. Intensifying the load distribution causes that the network

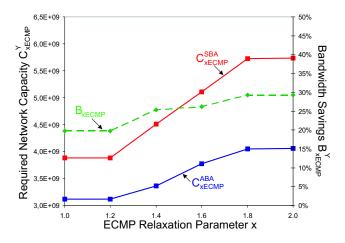


Fig. 4. Network capacity requirements and bandwidth savings for xECMP tunnels

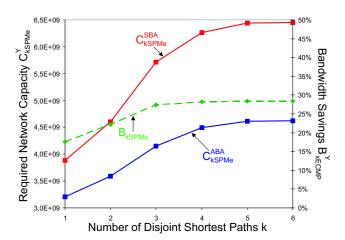


Fig. 5. Network capacity requirements and bandwidth savings for kSPMe tunnels

capacity requirements for ABA increase on average less with rising x than those for SBA. The increase of  $\mathcal{C}^{SBA}_{xECMP}$  is stronger than that of  $\mathcal{C}^{ABA}_{xECMP}$  and therefore,  $\mathcal{B}_{xECMP}$  enlarges from about 20% for  $x \leq 1.2$  to 30% for  $x \geq 1.8$ .

# C. kSPM Tunnel Implementation

Figure 5 shows the required network capacities  $\mathcal{C}_{kSPMe}^{Y}$  and shows the bandwidth savings  $\mathcal{B}_{kSPMe}$  for different numbers of partial paths k per SPM tunnel with equal load distribution. Figure 6 shows the respective results  $\mathcal{C}_{kSPMr}^{Y}$  and  $\mathcal{B}_{kSPMr}$  for kSPM tunnels with a load distribution reciprocal to the partial path length. All values are again calculated for a b2b offered load  $a_{b2b}=10^4$  Erlang. The network capacities  $\mathcal{C}_{kSPMe}^{Y}$  and  $\mathcal{C}_{kSPMr}^{Y}$  grow strong for  $k \leq 4$  partial paths per SPM tunnel,

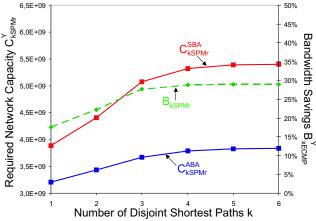


Fig. 6. Network capacity requirements and bandwidth savings for kSPMr tunnels

independent of the load distribution option and the bandwidth allocation method. For k>4, the network capacity requirements grow less. The reason is that only few ingress/egress node pairs exist for which more than 4 link and node disjoint paths can be provided in our test network. Although kSPMr tunnels require less overal network capacity than kSPMe tunnels, i.e.,  $\forall k: \mathcal{C}^Y_{kSPMr} \leq \mathcal{C}^Y_{kSPMe}$ , the bandwidth savings for both implementations are almost identical, rising from about 18% for k=1 to 29% for k=6.

#### VI. CONCLUSION

In this paper we considered adaptive bandwidth allocation (ABA) for traffic engineering tunnels. We investigated the impact of different tunnel implementations on the bandwidth savings potential of ABA. Static bandwidth allocation (SBA) assigns the network capacity to the tunnels according to the busy hours of their corresponding traffic aggregates. If the traffic demand is highly variable, this leads to underutilization of some tunnels and increased blocking probabilities at others. Adaptive bandwidth allocation avoids this problem by adapting the capacity assigned to the tunnels according to the current traffic demand.

We quantified the advantage of ABA over SBA by calculating the overall required network capacity for a wide area test network. We constructed traffic demand matrices proportionally to the user activity at the network nodes and considered five different tunnel implementations: single path tunnels according to the shortest path first (SPF) principle, equal cost mutli path (ECMP) tunnels, relaxed ECMP (xECMP) tunnels, and self-protecting multi-path (SPM) tunnels with either equal

(kSPMe) or reciprocal (kSPMr) load distribution among the k partial paths. Our evaluation results show that the bandwidth savings potential of ABA depends on the tunnel implementation. Hence, about 17.5% capacity savings were achievable with SPF tunnels, 20% with ECMP tunnels, 25.5% for xECMP with x = 1.4, and about 28.5% for xSPMe and xSPMr tunnels with x = 4.

Our numerical results are of course specific to our test network and the traffic model assumptions. However, these assumptions apply for all investigated tunnel implementations and, therefore, the results advocate multi-path tunnels which are also favoured if we take network resilience aspects into account. The resilience requirements surely influence the bandwidth savings of adaptive bandwidth allocation and thus give room for future work.

#### ACKNOWLEDGEMENT

The authors would like to thank Prof. Tran-Gia for the stimulating environment which was a prerequisite for this work, Michael Menth for his preparatory work, and Rüdiger Martin for his helpful contributions.

#### REFERENCES

- [1] E. Rosen, A. Viswanathan, and R. Callon, "RFC3031: Multiprotocol Label Switching Architecture," http://www.ietf.org/rfc/rfc3031.txt, Jan. 2001.
- [2] E. Mannie, "RFC3945: Generalized Multi-Protocol Label Switching (GMPLS) Architecture," http://www.ietf.org/rfc/rfc3945.txt, Oct. 2004.
- [3] D. O. Awduche, L. Berger, D. Gan, T. Li, V. Srinivasan, and G. Swallow, "RFC3209: RSVP-TE: Extensions to RSVP for LSP Tunnels," http://www.ietf.org/rfc/rfc3209.txt, Dec. 2001.
- [4] M. Menth, Efficient Admission Control and Routing for Resilient Communication Networks, Ph.D. thesis, University of Würzburg, July 2004.
- [5] M. Pióro and D. Medhi, Routing, Flow, and Capacity Design in Communication and Computer Networks, Morgan Kaufmann Publishers (Elsevier), San Francisco, USA, June 2004.
- [6] Peerapon Siripongwutikorn, Sujata Banerjee, and David Tipper, "A Survey of Adaptive Bandwidth Control Algorithms," *IEEE Communications Surveys and Tutorials*, vol. 5, no. 1, 2003.
- [7] H.T. Tran and T. Ziegler, "On adaptive Bandwidth Provisioning Schemes," in *IEEE International Conference on Communica*tions, ICC 2004, Paris, France, June 20-24, 2004, Proceedings, 2004.
- [8] A. Medina, N. Taft, K. Salamatian, S. Bhattacharyya, and C. Diot, "Traffic Matrix Estimation: Existing Techniques and New Directions," in ACM SIGCOMM, Pittsburgh, USA, Aug. 2002
- [9] O. Heckmann, J. Schmitt, and R. Steinmetz, "Multi-Period Resource Allocation at System Edges," in *Proceedings of the* 10th International Conference on Telecommunication Systems Modelling and Analysis (ICTSM10) Monterey, USA, Oct. 2002, pp. 1–25.
- [10] B. G. Józsa, D. Orincsay, and L. Tamási, "Multi-hour Design of Dynamically Reconfigurable MPLS networks," in NETWORK-ING 2004, Networking Technologies, Services, and Protocols, Athens, Greece, May 2004, vol. 3042 of LNCS, pp. 502–513, Springer.

- [11] D. Medhi, "Multi-Hour, Multi-Traffic Class Network Design for Virtual Path-based Dynamically Reconfigurable Wide-Area ATM Networks," *IEEE/ACM Transactions on Networking*, vol. 3, no. 6, pp. 809–818, 1995.
- [12] T. Bauschert, Optimale Dimensionierung von ATM-Weitverkehrsnetzen mit mehrstufiger Durchschaltung, Herbert Utz Verlag, Herausgegeben von Eberspächer, Jörg, München, Deutschland, 1997.
- [13] B. Fortz and M. Thorup, "Internet Traffic Engineering by Optimizing OSPF Weights," in *Proceedings of IEEE INFOCOM* 2000, Tel-Aviv, Israel, 2000.
- [14] D. Medhi and D. Tipper, "Some Approaches to Solving a Multi-hour Broadband Network Capacity Design Problem with Single-Path Routing," ToN, vol. 13, no. 2, pp. 269–291, 2000.
- [15] O. Schelen, A. Nilsson, J. Norrgard, and S. Pink, "Performance of QoS Agents for Provisioning Network Resources," in 7<sup>th</sup> IWOoS, London, UK, June 1999.
- [16] N. Anerousis and A. A. Lazar, "Virtual Path Control for ATM Networks with Call Level Quality of Service Guarantees," *IEEE/ACM Trans. Netw.*, vol. 6, no. 2, pp. 222–236, 1998.
- [17] S. O. Larsson, "Comparisons of different approaches for capacity management in atm networks," in 25th Conference on Local Computer Networks, LCN 2000, Tampa, Florida, USA, Nov 2000, pp. 462 – 471.
- [18] A. Arvidsson, "Real Time Management of Virtual Paths," in *Global Telecommunications Conference*, 1994, GLOBECOM '94, San Francisco, CA, USA, Dec 1994, pp. 1399 – 1403.
- [19] J. Milbrandt, M. Menth, and S. Kopf, "Adaptive Bandwidth Allocation: Concepts and Efficiency for Admission-Controlled Capacity Tunnels," in 3rd International Conference on Computing, Communications and Control Technologies (CCCT '05), Austin, Texas, USA, 7 2005.
- [20] Jens Milbrandt, Michael Menth, and Stefan Kopf, "Adaptive Bandwidth Allocation: Impact of Traffic Demand Models for Wide Area Networks," in 19th International Teletraffic Congress (ITC 19), Beijing, China, 8 2005.
- [21] C. Hoogendoorn, K.J. Schrodi, M.N. Huber, C. Winkler, and J. Charzinski, "Towards Carrier-Grade Next Generation Networks," in *Proc. ICCT* 2003, Beijing, China, April 2003.
- [22] N.Heldt, "Re-engineering the internet gently," I&C WORLD, www.siemens.com/icworld, December 2002.
- [23] V. Paxson and S. Floyd, "Wide-Area Traffic: The Failure of Poisson Modeling," *IEEE/ACM Transactions on Networking*, vol. 3, no. 3, pp. 226–244, June 1995.
- [24] J. W. Roberts, "Traffic Theory and the Internet," *IEEE Communications Magazine*, vol. 1, no. 3, pp. 94 99, Jan. 2001.
- [25] J. Roberts, U. Mocci, and J. Virtamo, *Broadband Network Teletraffic Final Report of Action COST 242*, Springer, Berlin, Heidelberg, 1996.
- [26] S. Schnitter and M. Horneffer, "Traffic Matrices for MPLS Networks with LDP Traffic Statistics," in 11th International Telecomunications Network Strategy and Planning Symposium, Networks 2004, Vienna, Austria, June 2004, pp. 231 – 236.
- [27] J. Moy, "RFC2328: OSPF Version 2," http://www.ietf.org/rfc/rfc2328.txt, Apr. 1998.
- [28] M. Menth, A. Reifert, and J. Milbrandt, "Self-protecting multipaths - a simple and resource-efficient protection switching mechanism for MPLS networks," in *The Third IFIP-TC6* Networking Conference (Networking2004), Athens, Greece, 5 2004.
- [29] D. Eppstein, "Finding the k Shortest Paths," in Proc. 35th Symp. Foundations of Computer Science. November 1994, pp. 154–165, IEEE.
- [30] J. W. Suurballe, "Disjoint paths in a network," *Networks*, vol. 4, pp. 125–145, 1974.